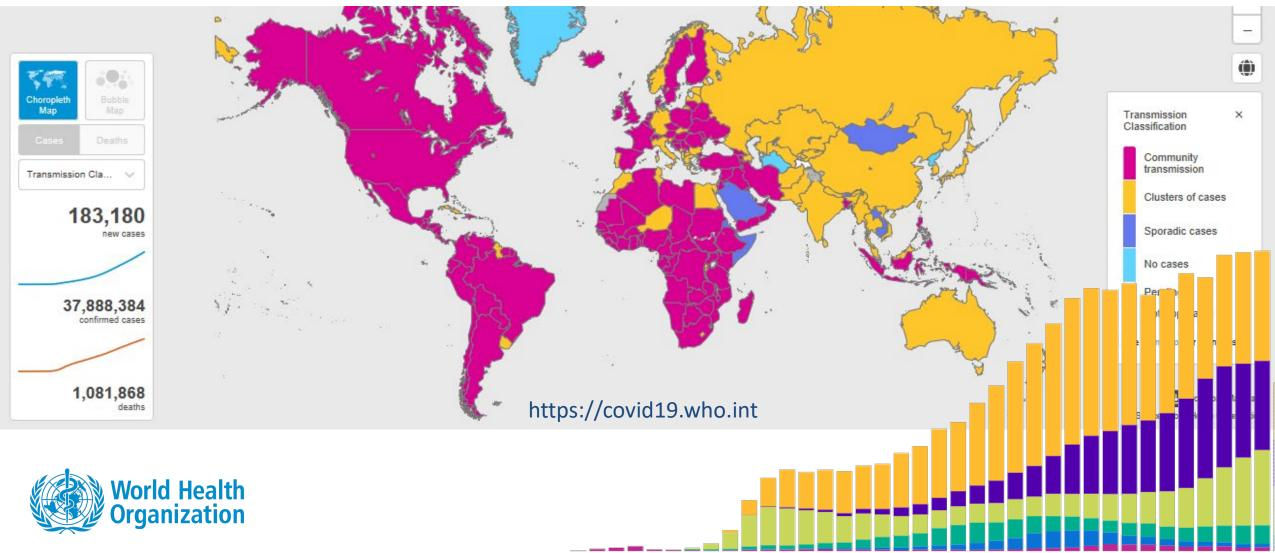
Epi Update, WHO COVID-19 Dashboard & Explorer App

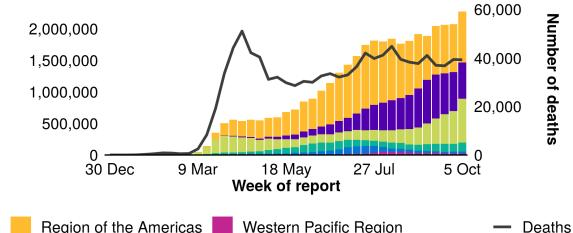
Health Emergency Information & Risk Assessment WHO Health Emergencies Programme

emergencyinfo@who.int



Global Situation: Overview

- Previous week (wk 41/2020): ٠
 - >2.2 million new confirmed cases reported.
 - >39,000 new deaths.
- **Cumulative** (as of 14 Oct): ٠
 - >38 million cases
 - >1.08 million deaths.



Region of the Americas **European Region** African Region

Western Pacific Region Eastern Mediterranean Region South-East Asia Region

Number

of deaths

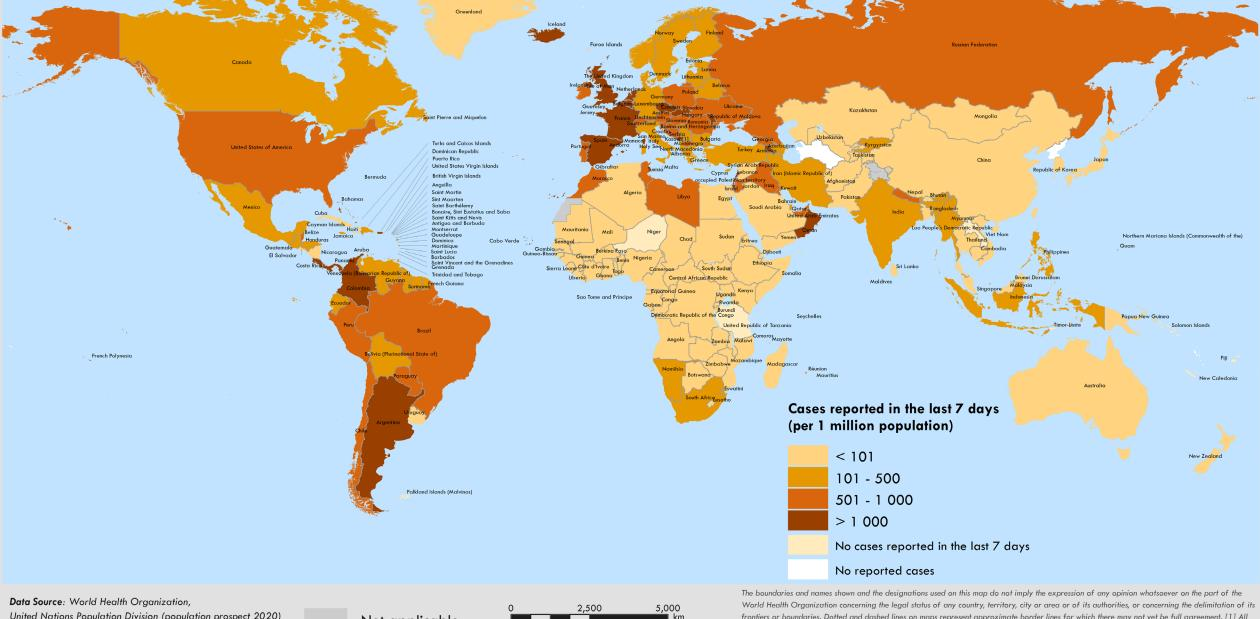
* Data are incomplete for the current week. Cases depicted by bars; deaths depicted by line.

Countries with the highest number of new cases reported to WHO in past week (wk 41, ending 11 Oct)

Country	New Cases	New Cases per 1M Pop	Total Cases	Total Cases per 1M Pop
India	504,433	365.5	7,053,806	5,111.4
United States of America	327,514	989.5	7,583,748	22,911.4
Brazil	175,365	825.0	5,055,888	23,785.8
United Kingdom	110,827	1,632.5	590,848	8,703.5
France	110,665	1,695.4	691,368	10,591.9
Argentina	91,779	2,030.7	871,468	19,282.1
Russian Federation	83,717	573.7	1,298,718	8,899.3
Mexico	56,661	439.5	809,751	6,280.4
Colombia	52,769	1,037.1	894,300	17,575.7
Spain	50,246	1,074.7	861,112	18,417.6

COVID-19 cases reported in the last 7 days per 1 million population (from 05 October 2020, 10:00AM to 11 October 2020, 10:00AM (CEST))





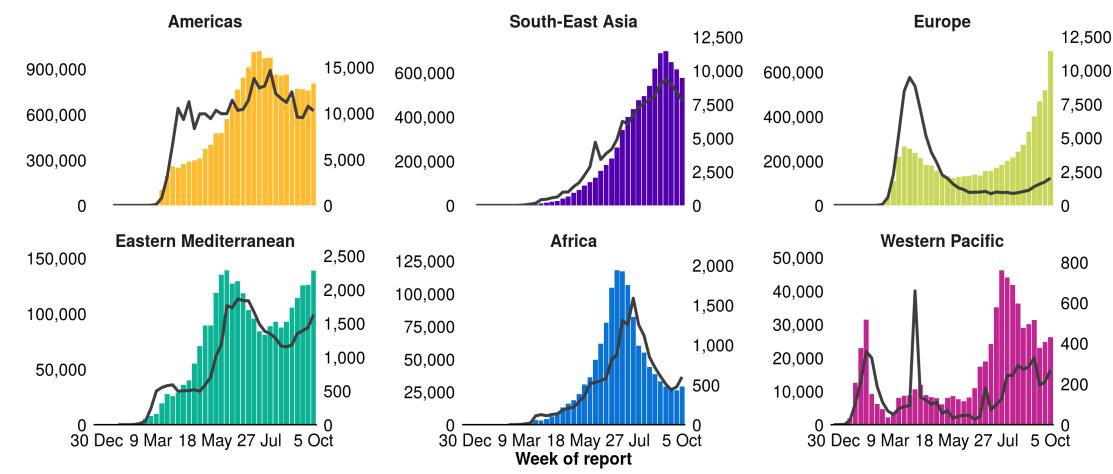
Data Source: World Health Organization, United Nations Population Division (population prospect 2020) Map Production: WHO Health Emergencies Programme



World Health Organization concerning the legal status of any country, territory, city or area or of its authorities, or concerning the delimitation of its frontiers or boundaries. Dotted and dashed lines on maps represent approximate border lines for which there may not yet be full agreement. [1] All references to Kosovo in this document should be understood to be in the context of the United Nations Security Council resolution 1244 (1999). Number of cases of Serbia and Kosovo (UNSCR 1244, 1999) have been aggregated for visualization purposes.

Weekly trends by WHO region

(through wk 41, ending 11 Oct 2020)



* Data are incomplete for the current week. Cases depicted by bars; deaths depicted by line. Note different scales for y-axes.



Number of cases

WHO COVID-19 Dashboard: Visualizing data shared by Member States

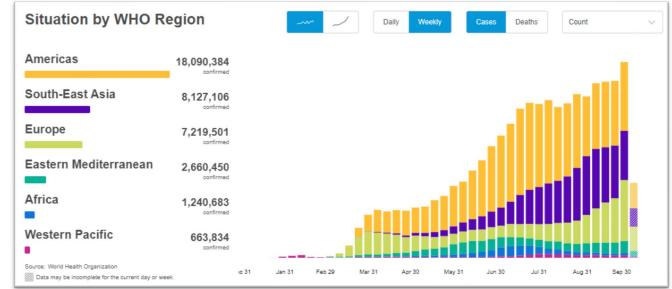
- Resource for epi data visualization, dissemination and exploration a resource for everyone for global situation awareness
- Frequently updated data on confirmed case, death & transmission:
 - Daily reports from countries/territories/areas worldwide
 - Collated and validated by WHO at country, regional and global levels minor lag to ensure accuracy
 - Continuous prospective and retrospective data updates, 7 days/wk
- >32 million users to date via mobile, tablet & desktop
- What's Next? Ongoing development to adapt to the pandemic:
 - Phase I (Mar-Sep 2020): concept to current dashboard achieved through in-kind support from tech-industry — Sprinklr
 - Phase II (through Sep 2021): generously funded by Republic of Korea Ministry of Health and Welfare





WHO COVID-19 Dashboard: Select features (1)





Interactive maps to review spatial distribution:

Cases, deaths by totals, total per 1 million persons, last 24hrs, last 7 days; and reported transmission classification

Epidemic curves to review trends:

Cases and deaths globally, by WHO Region, by Country/Territory/Area; daily and weekly; cases and deaths; newly reported and cumulative



WHO COVID-19 Dashboard: Select features (2)

HO Coronavirus last updated: 2020/10/14, 4:14pm	Disease (COVID-1	Overview	Data Table Explore		
	Latest Yesterda	Africa ×		x v Q	= = •
Situation by (Country, Territo	ory & Area			Cases - cumulative total
Name	Cases - cumulative total	Cases - newly reported in last 7 days ≡↓	Deaths - cumulative total	Deaths - newly reported in last 7 days	Cases - cumulative otal per 1 million population Cases - newly reported in last 7 days
Global	38,002,699	2,327,094	1,083,234	38,877	Cases - newly reported in last 24 hours
Nouth Africa	694,537	11,295	18,028	925	t Deaths - cumulative total
Ethiopia	85,718	5,715	1,305	67	C Deaths - cumulative
Kenya	41,939	2,353	787	44	c population t Deaths - newly
Botswana	5,039	1,867	20	4	 reported in last 7 days t Deaths - newly
a Angola	6,680	1,150	222	30	c reported in last 24 t hours
Nigeria	60,655	1,072	1,116	3	t Zransmission
	10.050			_	Community

Data table:

Search by region/country, add/remove and sort data, download for further analysis

Cibbal) India Data Mat underset 2000/014.4 Hom CEST, 14 October 2020, there have been 7,239,389 confirmed cases of COVID-19 with 110,586 deaths. India Situation 7,239,389, confirmed cases Confirmed cases

Country-specific information:

Click the map or search to review case and death trends



HEALTH EMERGENCIES

COVID-19 Explorer Application

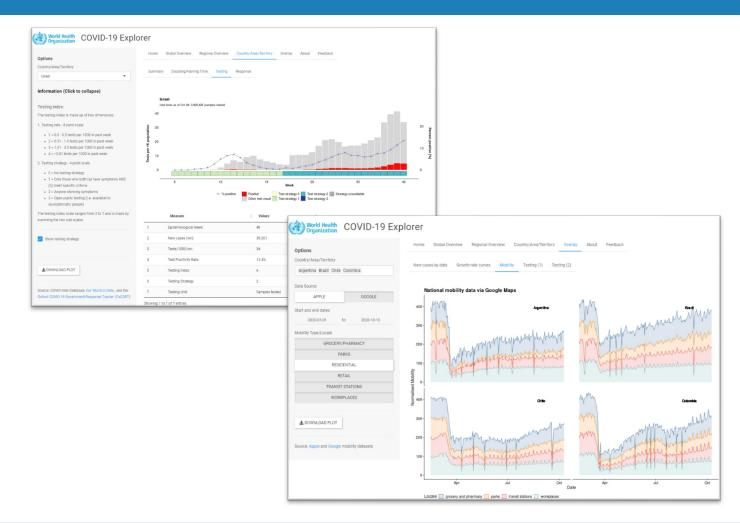
- New desktop app, providing tools to explore, overlay and export global, regional and country-level visualizations and indicators
- Access via the 'Explore' tab, or <u>https://worldhealthorg.shinyapps.io/covid/</u>





COVID-19 Explorer Application, and beyond

- Bringing case and death count data, together with other published data on:
 - Testing strategies and rates from Our
 World in Data and Oxford
 - **Population mobility** from Apple and Google
 - Response indices from Oxford
- Scope to extend the dashboards and app to additional features and other data sources (e.g. Weekly Aggregate Surveillance)
 - Feedback, suggestions, additional data inputs welcomed: <u>emergencyinfo@who.int</u>

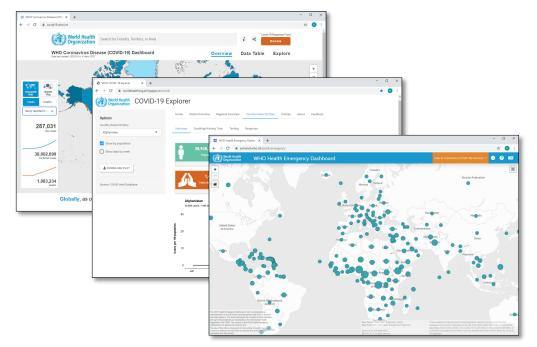




HEALTH

Information Products

COVID-19 Dashboard & Explorer App WHO Health Emergencies Dashboard

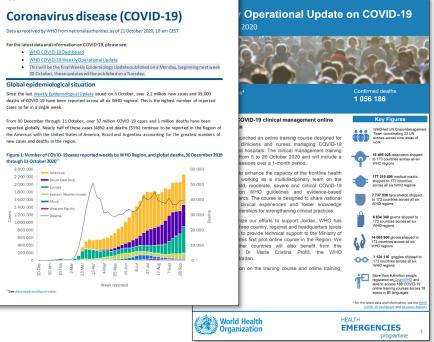


https://covid19.who.int/ https://worldhealthorg.shinyapps.io/covid/ https://extranet.who.int/publicemergency



Weekly Epidemiological Update & Weekly Operations Update

World Health Organization



www.who.int/emergencies/diseases/novelcoronavirus-2019/situation-reports

> HEALTH EMERGENCIES